# Handbook for the Financial Wellbeing Journey





### Introduction

Thank you for your interest in the Goal Planning program. Hope the program was insightful with many implementable take-aways.

Here is a Handbook which gives a glance:

- To the Financial steps to be followed
- Brief inputs on investment products
- Useful video/ calculator links to help you with further information
- Finsafe Tips



# Planning your Financial Life



#### The journey begins with:

- 1. Plan for Emergency Cash
- 2. Plan for covering Risk: Life and Health Insurance
- 3. The first goal Retirement Planning
- 4. Goal Planning -Child education, buying a house etc.
- 5. Tax Planning to help you save **TAX** efficiently
- 6. Smart Borrowing



# **Emergency Cash**

#### What is Emergency Cash?

Is an essential amount to be kept aside to fall back during emergencies/ uncertainties that might arise in future.

#### **How to set up Emergency Cash?**

Invest small amounts of money into a Fixed Deposit/ Overnight Debt Funds/ Liquid Debt Funds/ Ultra Short Duration Debt Funds.

#### Learning Resources:

https://www.youtube.com/w
atch?v=HT2TNgTUoIU

#### FinSafe Tips:

- Have at least 3-6 months of your expenses as emergency cash
- Keep your spouse/ partner informed about this fund



# Need to plan for Risk of Life

#### What is Risk Of Life?

Protecting your loved one's financial future and help them maintain their lifestyle/achieve all financial goals, in case of uncertainty to your life.

#### How to buy a Life Cover?

- Term insurance provides higher Sum Assured with lower premiums.
- Compare policies online:
  - Premium amount
  - Claims Ratio

#### FinSafe Tips:

- Buy the right amount of insurance
  - At least 10 times of your annual gross salary
  - Access a Human Life Value (HLV) calculator in any insurance website to help you get a desired amount

#### Learning Resources:

https://www.youtube.com/watc h?v=J1piiymZLKU



# **Comparing different Life Insurance Policies**

Name of the Insurer	Plan	Pre	Claim settled (%, FY16)		
		30	35	40	1200
Life Insurance Corporation of India	e-Term	17,145	21,122	26,550	99%
Max Life Insurance	Online Term Plan Plus	8,378	10,384	13,334	97%
Tata AIA Life Insurance	Life Insurance iRaksha Supreme	8,510	10,695	14,720	97%
AEGON Life Insurance	iterm	7,497	9,512	12,717	96%
HDFC Standard Life Insurance	Click2Protect 3D Plus	9,717	11,891	15,209	96%
ICICI Prudential Life Insurance	iprotect smart	10,798	13,214	16,907	96%
Reliance Nippon Life Insurance	on Life Insurance Online Term		10,948	16,483	95%
SBI Life Insurance	eShield	13,794	16,862	21,039	95%
Canara HSBC Oriental Bank of Comm. Life Insurance	iSelect Term Plan	7,379	8,849	11,464	94%
Bajaj Allianz Life Insurance	e touch	10,371	12,531	15,895	94%
Star Union Dai-ichi Life Insurance	Life Premier Protection Plan	18,700	22,600	28,100	94%
Kotak Mahindra Old Mutual Life Insurance	Preferred e-term Plan	8,702	10,826	14,838	92%
Birla Sun Life Insurance	Protect@Ease	9,328	11,363	14,266	92%
Future Generali India Life Insurance	Flexi Online Term Plan(Basic Life Cover)	7,682	10,023	12,801	91%
Edelweiss Tokio Life Insurance	mylife+: term	8,496	10,042	12,826	87%
Bharti AXA Life Insurance	FlexiTerm	8,260	10,384	13,570	86%
PNB Metlife India Insurance	Met Mera Term	8,756	10,776	13,611	86%
DHFL Pramerica Life Insurance	U-Protect	15,812	20,178	25,960	86%
IDBI Federal Life Insurance	iSurance FlexiTerm	9,251	11,257	14,089	86%
Aviva Life Insurance	i Life	8,695	11,473	16,287	83%
IndiaFirst Life Insurance	India First Life Plan	12,036	15,340	20,532	74%
Shriram Life Insurance	Life Family Protection Plan	NA	37,406	47,436	68%

Date of birth has been assumed to be April 1 in the respective year for each age group Rates are for a male, non-smoker, Delhi-based. DHFL Pramerica, Star Union Dai-chi Insurance Co Ltd. are offline plans. Claims information is for FY2015-16 for individual deaths as per Irdai's Annual Report In HDFC Standard, ICICI Prudential and Bajaj Allianz, waiver of premium of disability is included Claim settlement = Claims settled/(claims settled + claims rejected + claims repudiated) Exide Life and Sahara Life do not offer pure term plans. Premium includes GST of 18%

GRAPHIC BY: VIPUL SHARMA/MINT

Source: Source: SecureNow.in



# Need to plan for Risk (Cont'd)

#### What is Health Insurance?

Covers cost on medical bills that may be incurred due to illness.

#### How to buy a Health Cover?

- Employer provided health cover for self and family
- External covers : Compare policies on:
  - Premium amount
  - Claims Ratio
  - Exclusions
  - Sub limits

#### FinSafe Tips:

- Take additional top-up from office provided insurance
- Plan for a health cover of Rs 10-15 lakhs
- Critical Illness Rider for Rs 5-10 lakh
- Separate policy for parents

#### Learning Resources:

1) <a href="https://www.youtube">https://www.youtube</a>
<a href="https://www.youtube">.com/watch?v=vGVy</a>
<a href="https://www.youtube">nJz4S90</a>



### **Financial Goals**

#### What are Financial Goals?

Setting SMART goals is the first step towards achieving your dreams. Goals can be short term, like going for a holiday, buying a car or medium term like buying your dream house, sending your kids for higher education or long-term like retirement.

#### How to set up SMART Goals?

- List down your Financial Goals
- Goals should specific, measurable, achievable, relevant and time-bound
- Use our Dreams Calculator to help know how much you need to save for financial goals

#### Learning Resources:

- 1) Link to Dreams
  Calculator <a href="https://www.finsafe.in/dreamcalc/">https://www.finsafe.in/dreamcalc/</a>
- 2) <a href="https://www.youtube.com/watch?v=ub7j5E">https://www.youtube.com/watch?v=ub7j5E</a>
  zfYHs

#### FinSafe Tips:

- Retirement is an essential goal which needs to be planned for before other financial goals
- Always keep the cost of the goal as today's cost and arrive at the future cost including inflation.



### **Investment Products - Retirement**

#### What are the products available for retirement?

- Employee Provident Fund (EPF)
- Voluntary Provident Fund (VPF)
- Public Provident Fund (PPF)
- National Pension Scheme (NPS)
- Equity Mutual Funds/ Hybrid and Debt Funds

#### Learning Resources:

1) <a href="https://www.youtube.com/watch?v=xp4gCA">https://www.youtube.com/watch?v=xp4gCA</a>
<a href="mailto:fgxvl&t=7s">fgxvl&t=7s</a>

#### FinSafe Tips:

- Avoid pension schemes from insurance companies, as the returns are very low and taxable.
- NPS works better for pension
- Traditional insurance schemes like ULIP/ Whole Life/ Endowment should be avoided as the returns are very low and charges are very high



# Some of the Retiral Products

Scheme	PPF	EPF	VPF	NPS	Pension Schemes from Insurance companies
Max Investment	Rs.1.5 lakhs	12% of (basic+DA)	100% of (basic+DA)	10% of (basic+DA) & additional upto Rs.50000	10% of (basic+DA)
Employer Contribution	No	Yes	No	Not Mandatory	No
Return	Guaranteed	Guaranteed	Guaranteed	Not Guaranteed	Not Guaranteed
Past Return	7.1% p.a.	8.5% p.a.	8.5% p.a.	6% - 15% p.a.	4 – 11% p.a. on invested amount
Tax benefit on contribution	Sec 80C	Sec 80C	Sec 80C	Sec 80CCD	Sec 80C
Taxation on Returns	Tax Free	Tax Free (>5 years)	Tax Free (>5 years)	Partially Taxable	Taxable
Cost	Nil	Nil	Nil	Low	High
Lock-in	15 years	Upto retirement	Upto retirement	Upto retirement	Upto retirement



## **Investment Products – Mutual Funds**

#### What are Mutual Funds?

A mutual fund is a professionally managed trust, which pools the investors' money and invests them into stocks, bonds, commodities, money market instruments and other securities. A mutual fund is like a basket of investments and your investment in the fund is a part of that basket.

#### **Different Types Of Mutual Funds**

- Equity Funds
- Debt Funds
- Hybrid or Balanced Funds
- Gold Funds
- International Funds

#### Learning Resources:

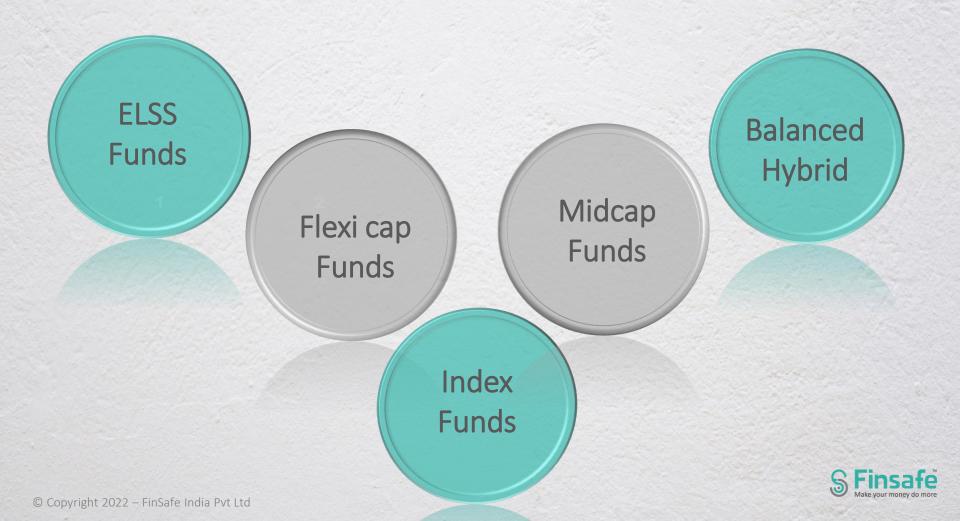
1) <a href="https://www.youtube">https://www.youtube</a>
<a href="https://www.youtube">.com/watch?v=HIhN</a>
<a href="https://www.youtube">hsqWP\_E&t=</a>

#### FinSafe Tips:

- Invest in debt funds for short term period
- Invest in Equity Funds for longer term goals (above 7 years)



# **Recommended Categories Of Equity Funds**



# **Recommended Categories Of Debt Funds**

Liquid Funds Ultra Short
Duration and
Low Duration
Funds

Short Duration Funds



SIP returns are dependent on market returns.

SIP is a tool to invest in mutual funds

Simplest & easiest form of investing regularly without worrying whether to invest or not

# Features of SIP

Can Invest as low as Rs 1000 per month

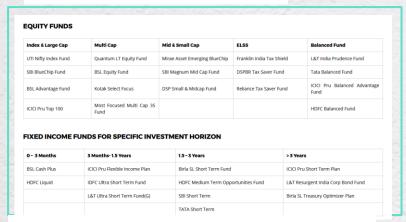
It instills the discipline of investing every month on the due date

SIPS are great way to create long term wealth

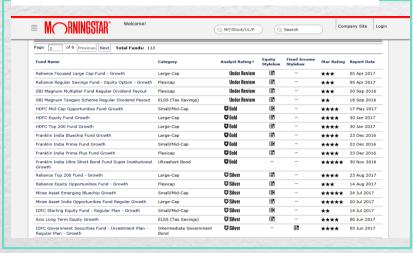


# Sources for unbiased Mutual Fund recommendations

#### https://www.finsafe.in/schemes/



#### http://www.morningstar.in/featured-reports.aspx



#### Mint 50 Recommended Schemes

LARGE CAP (Core) Aditya Birla Sun Life Frontine Equity Fund	10:15	79.67	14.51	62.00	2.19		25,200
Franklin India Bluechip Fund	8.06	16.00	12.67	24.33	2.03		8,10
(CICL) Prudential Bluechip Fund (Formerly ICIC) Pro Focused Bluechip Equity)	9.52	19.10	15.47	113.000	2.12		16.74
Pro Focused Sharchip Equity) CCC Prodectial NiPv Next 50 Index Fund <sup>1</sup>	17.08	22.34	Pin.	113.00	0.85	_	20
UTI Nifty Indies Fund - Regular Plac <sup>†</sup> Category average	9.80	17,62	9.98	-	0.20		93
Nifty 100 Total Bettern Index	11.05	18,01	11.00				
LARGE AND MID CAP (Core)							
Miran Asset Emerging Bluechip Fund - Regular Plan	16.12	33.68	PMA.	87.00	2.09	_	5,72
Category Average Nifty Large Midcap 250 Total Return Index	10.63	20.81	12.50				
MULTI CAP (Core)							
Franklin India Equity Fund (Formerly Franklin India Prima Plus)	8.93	21.16	14.63	27.10	2.04		91.03
Porse Parish Long Term Equity Fund - Regular Plan (Formerly Parag Parish Long Term Value Reg)	13.61	20.78	NA	19,307	2.00		1,196
Plan (Formerly Parag Parish Long Term Value Reg) UTI Equity Fund (for your satellite portfolio)	11.37	20.32	15.00	32.00	2.20	_	8,521
Category average Nefty 200 Total Return Index	10.65	21.25	13.91	22.000	220	_	8,546
Hifty 200 Total Return Index	12.01	18.66	11.50				
MID CAP (Core)							
LET Middap Fund	14,73	31.44	17:87	39.34	2.01	-	3,06
Category average Nifty Midcap 150 Total Beturn Index	9.84	27.56 27.46	15.76				
SMALL CAP (Core)							
Franklin India Smaller Companies Fund	12.67	30.66	19.24	29.55	2.15	_	2,29
HDFC Small Cap Fend - Regular Plan	15.75	25.40	16.65	26.10	2.04		4,57
Category average	11.75	29.84	15.85				-,
Nifty Smallcap 250 Total Return Index	9.85	26,78	11.27				
ELSS (Core)							
ICICI Prodential Long Term Equity Fund (Tax Saving)	10.16	21.58	15.02	131.00	2:26	_	5,52
Invesco India Tax Plan	12.27	23.87	16.98	41.00	2.47	1	59
LET Tax Advantage Fund	12.56	21.10	15.02	33.16	1.04	-	3,33
Category average Nifty 500 Total Return Index	10.18	20.99 19.33	13.18				
VALUE ORIENTED (Core)							
LET India Value Fund	11.95	27.59	NA.	35.29	1.94	_	16,160
Category Average Nifty 50 Value 20 Total Return Index	12.41	23.81	14.95 NA				
	19.61	18.00	MA				
AGGRESSIVE HYBRID (Core)	Secretary State of the last of	SERVICE STREET	- Contract	Statement 19		AP AND	
Aditya Birla Sun Life Equity Hybrid '95 Fund (Formerly Aditya Birla St. Balanced '95)	9,76	10.07	14.05	2.12	2.29		34,64
HDFC Hybrid Equity Fund (Formerly HDFC Premier Multi-Cap)	10.68	21.07	16.03	NA	2.21		22,762
ICICI Prudential Equity & Debt Fond (Formerly ICICI Pru Balanced)	30.79	19.25	13.91	2.25	2.19		12000
L&T Hybrid Equity Fund (Formerly L&T India Prudence)	9.62	19.62	NA.	NA	1.99	_	10,933
Category Average	9.45	19,78	12.28				
CONSERVATIVE HYBRID (Core)					1		
Franklin India Debt Hybrid Fund (Formerly Franklin India MIP A)	5.64	10.22	0.06	2.00	2.36	3	376
HDFC Hybrid Debt Fund (Formely HDFC MIP Long Serm)	7.06	W.38	10.52	NA	1.01	_	3,44
Refirme Hybrid Band Fund (Formerly Refirmor MIP)	7.05	10.83	11.31	2.46	1.86	-	2,04
UTI Regular Sevings Fund - Regular Plan (Formerly UTI MIS - Advantage)	8.9	12.03	10.26	NA*	1.68	-	2,63
Category average	2.07	10.17	9.34				
SHORT DURATION (Core)	retain raid	Senten Park	telepoor (The	Market Day		1750	
Asia Short Term Fund	1.69	2.67	4.65	1.60	0.99	_	5,170
HDFC Short Term Debt Fund (Formerly HDFC Short Term Opportunities)	1.84	3.25	5.62	NA.	0.40	_	10,50
ICICA Prodential Short Term Fund (Formerly ICICI Pru Short-term)	1.62	2.55	3.87	1.68	1.35	_	8,150
L6T Short Term Bond Fund Fund (Formerly L6T Short Term Opp)	1.82	2.95	4.67	1.41	0.70	-	2,72
(Formery Let Short Ferm Opp) UTI Short Term Income Fund - Brender Plan	1,75	2.89	4.63	1.25	0.85	_	9,94
	1.66	2.83	4.60				-
Category Average							
CORPORATE BOND (Satellite)							



# How to start Investing in Mutual Funds

Based on consistency of risk adjusted returns, ratings and other parameters

Identify funds to invest into

Based on objectives, risk taking ability and cash flows

Complete KYC and choose schemes

Invest online/

Thru
mycams.com,
online
platforms or
financial
advisors



# Choosing Investment Products based on Goal period



0 – 3 months: Liquid Funds



3 – 3 years: Ultra Short Term Funds





6 months – 3Years: Low Duration Funds



4

**Funds** 



5-7 Years:
Balanced
Hybrid Funds

5



2

# Choosing Investment Products based on Goal period



> 7 Years: Equity Funds

5



15 Years:

**PPF** 

6



> 15 Years: SSY/PPF/VPF/N PS/Equity funds

7





# **Next Steps**

#### DO IT YOURSELF

- Follow the 30/30/40 budgeting rule
- Create an emergency savings fund
  - Minimum of 6 months of expenses
    - Invest in a Liquid Fund / FD
  - Your spouse should be able to access this fund
- Take health and term insurance
  - Investments & insurance to be kept separate

- Saving for retirement is imperative
  - Do not withdraw your EPF
  - Choose NPS
     Aggressive/moderate option
- Start saving for other goals
  - Invest Early
  - Do not get perturbed by volatility
- Opt for old tax regime



Facebook Page:

**Finsafe India** 

You Tube Channel:


**Finsafe India Private Ltd** 

Twitter:

finsafeindia/mrinagarwal

**Telegram:** 

https://t.me/finsafe



#### **Disclaimer**

This program has been prepared solely for informational purpose and is not an offer to buy or sell or a solicitation of an offer to buy or sell any security, product, service or investment. The opinions expressed in this program do not constitute investment advice and independent advice should be sought where appropriate. Neither the information, nor any opinion contained in this program constitutes a solicitation or offer by Finsafe or its affiliates to buy or sell any securities or other financial instruments or provide any investment advice or service. Participants must take their own independent decisions and obtain own independent advice regarding any information, securities or financial instruments mentioned herein. The fact that Finsafe India has made available to you through the program, investment opinions and other information constitutes neither a recommendation that you enter into a particular transaction nor a representation that any financial instrument is suitable or appropriate for you. You should consider whether an investment strategy or the purchase or sale of any product is appropriate for you in the light of your particular investment needs, objectives and financial circumstances.

Finsafe India Pvt Ltd. will not be responsible for any loss or damage that could result from interpretation by third parties of any information made available to you via this program. Neither Finsafe, nor any of its affiliates, agents, directors, officers or employees, nor any third party vendor will be liable or have any responsibility of any kind for any loss or damage that you incur in the event of any direct, special, indirect, consequential, incidental damages or any other damages of any kind

The material in this handbook is intended to be used only by the participants enrolled for this program . All rights are reserved.

No part of this presentation may be reproduced in any form or by any means, without permission in writing.